Human-machine System Scheduling According to Fatigue and Learning Effects

Rasul.Jamshidi

Rasul.Jamshidi, School of Engineering, Damghan University, Damghan, Iran

KEYWORDS

ABSTRACT

Maintenance; Human Resources; Fatigue; Recovery; learning Process

Nowadays, factories are established based on two important factors: human resources and machines. Most manufacturers attempt to provide an optimal production schedule to use machines efficiently, but few of them pay attention to human resources. In this paper, we propose a mathematical model that optimizes the production schedule considering the human fatigue and learning-forgetting process. The proposed model aims to minimize the machines and human resources idleness cost and decreases the human resources fatigue. The main results show that human-machine system scheduling considering the fatigue and learning–forgetting process increases the quality of products and decreases the human fatigue. On the other hand, the model can efficiently provide an optimal scheduling for human resources and machines to improve the total productivity..

© 2016 IUST Publication, IJIEPR. Vol. 27, No. 3, All Rights Reserved

1. Introduction

The market environment is constantly changing through global competition. This fact imposes pressures on manufacturer to produce quality products at competitive prices more frequently, requiring them to be efficient and agile. To confront these pressures, manufacturers have started to provide optimal schedules to use their resources, such as machines and human resources, more productively and efficiently. They also tried to reduce work-in-process inventory level and lead-time and improve customer service performance [1].

Corresponding author: Rasul. Jamshidi

Email: jamshidi.rasul@aut.ac.ir

Many researchers have investigated machines' productivity and proposed several methods and models to optimize the production plan in order to decrease the completion time, work in process, earliness and tardiness, and the common cost components related to production systems [2-5].

Each factory is based on two important factors: human and machine. These two factors influence the production system and should be considered to have an effective and flexible production system.

Similar to the proposed paper on machines' effect, there are useful papers that have investigated the human effects on the production systems [6-7]. Godwin and Aniekan studied the human factors affecting the success of advanced manufacturing systems [8]. Azizi et al. [9] proposed a mathematical model and a

Received 23 June 2016; revised 9 January 2017; accepted 8 February 2017

probabilistic framework for human boredom at work.

Although many researchers have investigated the humans and machines' effects on the production systems, few of them have studied the interaction between human and machine in manufacturing systems such as MacCarthy and Wilson [10]. They edited a book considering human factors in scheduling and planning, but did not really consider the interaction between human and manufacturing factors and interpretation of factors affecting human performance.

Human resources can influence the production system by their learning process and fatigue factors. In this regard, many researchers have studied human learning-forgetting effect as an factor important human that influences manufacturing system. Carlson and Row [11], Globerson and Levin [12], Elmaghraby [13], and Sikström and Jaber [14] investigated the forgetting curve and categorized this curve in different situations. On the other hand, learning effect is also one of the important factors that has attracted researchers' attention to develop conceptual and mathematical models that capture these phenomena; for example, Inman [15] proposed a training strategy in which workers are trained to perform a second task according to learning curve. Jaber and Kher [16] proposed a dual-phase learning-forgetting model.

Fatigue effects have been also studied by many researchers to improve the production systems. Fatigue can affect the judgment, product quality. efficiency, and productivity [17-20]. When fatigue becomes chronic or excessive, it increases the errors and stresses and reduces a person's quality of thinking and working [21-23]. Rest times can alleviate fatigue and allow for human resources to recover their normal strength and capacity. Jamshidi and seyyedesfahani [24] studied the effect of human fatigue on production quality. They proposed that if worker fatigue increases to a predefined value, their work quality decreases and production system can confront quality cost. Nader Azizi et al. [9] focused on the effect of fatigue on human performance and proposed the best work-rest schedule for each human resource. In some production systems, human resources implement different works that require various workloads. While a task is implemented, force capacity of muscle is reduced over time to a predefined value (maximum endurance time) due to fatigue [25]. This fatigue is either alleviated by a rest time or by moving to do another task that has less and different workloads.

Some researchers believed that the rest time should not be very long since forgetting process can counteract the learning effect, and it may impede the worker's productivity [26].

In this paper, we have focused on scheduling the human resources and production considering the fatigue and learning-forgetting processes. Work and rest for human resources and production plan for machines are scheduled based on humans' fatigue and forgetting process. We have proposed a mathematical model to provide the optimal production plan for machines and the best work and rest schedule for each worker. We used some examples to show that the model can obtain the optimal results effectively.

The rest of the paper is organized as follows: Section 2 presents the models of fatigue and recovery. Section 3 describes the learningforgetting process. Section 4 proposes the problem statement and its assumptions. Section 5 presents some instances along with computational results to validate and verify the proposed model; finally, section 6 concludes the paper.

2. Fatigue and Recovery Models

Fatigue is a loss of efficiency and a disinclination for any kind of effort [27]. Based on this definition, manufacturer should propose a proper work-rest schedule to maintain human fatigue in standard level since fatigue leads to a reduction of force generating, lower performance, increasing of reaction times and slowing of the sensory abilities [28].

Maximum endurance time

There are some models to quantify the fatigue value. These models use several factors to calculate the amount of fatigue for humans according to work type and its duration. Maximum Endurance Time (MET) is one of these factors that represents the maximum time in which a muscle can tolerate a specific charge during an isometric impressment [29]. If human resource reaches MET level, he has also reached 100% level of fatigue and unable to continue his work without rest. MET is derived from Maximum Voluntary Contraction (MVC) that shows the maximum force produced by a muscle. *Rest allowance*

With respect to fatigue definition, we can propose a definition of recovery. Recovery is an action that reduces the work-induced fatigue. Insufficient recovery may accelerate the fatigue process [30]. Rest Allowance (RA) was proposed to calculate the needed recovery after performing a specific work. RA is "the time needed for adequate rest following a static exertion" [31]. Many researchers proposed models to calculate the RA such as those of Rose et al. [32] and Rohmert [33]. Table 1 presents the formulation for RA and MET proposed by Rose et al. [32].

Tab. 1. The MET general and RestAllowance model presented by Rose et al

	MET	RA
Rose	$7.96 * e^{-4.16.fmvc}$	3 * MET (-1.52)

The *finvc* is the fraction of MVC when performing a specific work. Relation (I) is used to calculate the fatigue caused by a specific work. This relation calculates the fraction of fatigue reached by the muscle after doing a specific work using the work duration and MET value. If the work duration is equal to MET, the workers reach 100% of fatigue.

$$ff = \frac{work \ duration}{MET} \tag{I}$$

Similarly, the fraction of recovery received by a worker can be calculated based on rest duration and the needed rest (R) caused by doing a specific work, as shown in Relation (II).

$$fr = \frac{rest \, duration}{R} \tag{II}$$

The value of *R* is calculated as follows.

$$R = RA * (work \ duration)$$
(III)

Since worker cannot rest exactly after working time, other parameters are defined to calculate the accumulated fatigue and the accumulated needed rest; these parameters are calculated as follows [25].

$$f = pf + ff - fr$$
(IV)
$$ar = par + R - fr$$
(V)

In Relation (IV), f is the accumulated fatigue and pf is the primary accumulated fatigue. Also, ar refers to the accumulated needed rest and par is the primary accumulated needed rest in Relation (V).

3. Learning and Forgetting Models

Wright [34] proposed that the time to perform a task decreases by a constant rate. The implementation time of a task can be formulated as follows:

$$T_x = T_1 \cdot x^{-b} \qquad \qquad \text{VI}$$

Where T_x is the operation time of the *x*th product, T_1 is the production time of the first product, *x* is the cumulative production, *b* is the learning exponent calculated by (b=-log (LR)/log(2)), and *LR* is the learning rate measured in percentage. On the other hand, forgetting effect can be formulated as follows:

$$T'_x = T'_1 \cdot x^f$$
 VII

In this formula, T'_x is the time for the *x*th unit of lost experience, T'_1 is the intercept of the forgetting curve, *x* is the amount of task that could be done if rest did not occur, and *f* is the forgetting exponent. Figure 1 shows the learning and forgetting processes.

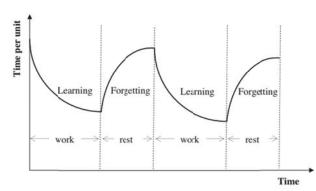


Fig. 1. The behavior of the learning-forgetting process over time

In this paper, the forgetting effect has been considered to justify the rest time. Ideally, the length of a rest time would not exceed the total forgetting time (B). That is to say, the total of consecutive rest times or human idle times must be smaller than a predetermined value (B). On the other hand, the rest time should be long enough to alleviate a significant amount of the physical and mental fatigue caused by doing task. This fact has been considered in the proposed model by considering fatigue-recovery process and learning-forgetting process.

To illustrate the forgetting process, assume that f and T'_{1} are equal to 0.05 and 1, respectively. If

human resource does not work (rest or idle), then process time T'_x can be calculated based on the

R. Jamshidi

rest time. Figure 2 shows T'_x according to rest time of the human resources.

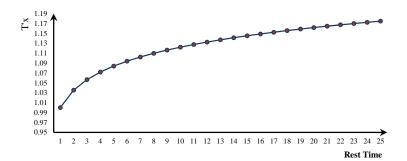


Fig. 2. The effect of forgetting process on work time

Figure 2 shows that if human resource does not work for 25 consecutive time positions, his implementation time increases from 1 to 1.2, considering this fact the proposed model prevents human resource from excessive idleness or rest time. The detail of proposed model is proposed in the next section.

4. Problem Statement

In this section, we formally describe the considered problem and its assumption. The aim of the proposed model is to obtain an optimal maintenance plan for machines and the best work-rest schedule for human resources based on fatigue and learning-forgetting process. The reliability of machines, fatigue, and learningforgetting process of human resources are the important factors used to determine the scheduling policy. The operation horizon is divided into unit time positions; at each time position, we calculate the machines' reliability to determine whether the machines should be repaired or not. It holds true for human's rest based on fatigue and learning-forgetting process value.

4-1. Objective function

The objective function of the proposed model consists of four cost components as mentioned below.

4-3. Notations

4-3-1. Subscripts

I Index for task i (i = 1, 2, ...I)

K Index for time position (k = 1, 2, ..., K)

4-3-2. Input parameters

 P_i Processing time of task *i*

WID The unitary cost of worker idleness

- Idleness cost of machines
- Idleness cost of human resources
- Cost of corrective maintenance

Since the manufacturer confronts machines and human's idleness, objective function aims to minimize the cost of idleness of humans and machines. Also, cost of corrective maintenance is another cost component considered in the objective function.

4-2. Assumptions

- Each task has a predetermined MET
- RA for each task is calculated based on formulation of Rose et al. [32]
- The reliability of the machine must be greater than a predetermined value (R_{min}) in each time position
- The fatigue of human resources decreases in proportion with rest duration and RA value for each task
- The value of B (allowed consecutive rest time) is known for the worker
- The maintenance actions decrease the failure rate of machine.
- The worker cannot rest if his accumulated needed rest is lower than the amount of rest he receives in the current time position.

The machine has an exponential failure rate.

Huma	n-machine System Scheduling According to	R. Jamshidi	269
MID	The unitary cost of machine idleness		
CR	The unitary maintenance cost of machine		
MET_i	The maximum endurance time for task <i>i</i>		
RA_i	The rest allowance coefficient of task <i>i</i>		
DF	The primary fatigue of worker		
В	The allowed consecutive rest time for human resource		
DR	The primary reliability value of machine		
DAR	The primary accumulation needed recovery of worker		
TI	The time amount of each position time		
R _{min}	The minimum reliability the machine should be repa	ired if its reliability is les	s than thi
F_{max}	value. Maximum allowed fatigue of worker		
μ	The worker recovery rate caused by rest in each time pe	osition	
λ	The machine failure rate		
4-3-3. Dec	cision variables		
$x_{i,k}$	1 if task <i>i</i> is done in position k ; =0 otherwise		
m_k	1 if the machine is repaired in position k ; =0 otherwise		
re_k	1 if the worker rests in position k ; =0 otherwise		
rel_k	The reliability of machine in position k		
$f\!f_k$	The amount of work-related fatigue produced in position	k	
fr_k	The fraction of recovery received in position k		
r_k	The needed rest time caused by working in position k		
ar_k	The accumulation of needed recovery in position k		
f_k	The accumulation of fatigue in position k		
rr _k	The amount of worker rest in position k		
fs_i	The finish time of task <i>i</i>		
SS_i	The start time of task <i>i</i>		
	g the above notations, the mathematical model can be	formulated as mentioned i	n the nex
subsection. 4-4. The r	nathematical model		

4-4. The mathematical model

$$\min Z: \sum_{k=1}^{K} m_k. CR + \sum_{\substack{k=1\\I}}^{K} (1 - m_k). (1 - \sum_{i=1}^{I} x_{i,k}). MID + \sum_{\substack{k=1\\I}}^{K} (1 - re_k). (1 - \sum_{i=1}^{I} x_{i,k}). WID + \sum_{\substack{k=1\\I}}^{K} (1 - re_k). (1 - \sum_{i=1}^{I} x_{i,k}). WID$$

S.t.

270	R. Jamshidi	Human-machine System Scheduling Account	rding to
$\sum_{k=1}^{K} TI. x_{i,k}$	$_{k} = P_{i}$	$\forall i;$	(2)
$x_{i,k}^{k=1} \le (1)$	$(1-re_k)$. $(1-re_k)$	$\forall i,k;$	(3)
$\sum_{i=1}^{l} x_{i,k} \leq$	1	$\forall k;$	(4)
$fs_i = \max_k$	$\mathbf{x}\{k. x_{i,k}\}$	$\forall i$	(5)
ss _i = mir	$n\{k, x_{i,k}\}$	$\forall i$	(6)
$fs_i - ss_i$	$= P_i + 1$	$\forall i$	(7)
$rel_k = Dl$	R	$\forall k \leq 1;$	(8)
$rel_k = e^{-\lambda}$.	$rel_{k-1} \cdot \sum_{i=1}^{l} x_{i,k-1} + e^{\lambda} \cdot rel_{k-1} \cdot m_{k-1} +$	rel_{k-1} . (1	
	I	$\forall k \geq 2;$	(9)
	$-\sum_{i=1}^{k} x_{i,k-1}$). (1 – m_k)		
$ff_k = \sum_{i=1}^{l} \frac{T}{P_i}$	$\frac{I. x_{i,k}}{.MET_i}$	$\forall k;$	(10)
$fr_k = \frac{rr_k}{DAR}$		$\forall k \leq 1;$	(11)
$fr_k = \frac{rr_k}{ar_{k-1}}$		$\forall k \geq 2;$	(12)
$fr_k = \frac{rr_k}{DAR}$ $fr_k = \frac{rr_k}{ar_{k-1}}$ $r_k = \sum_{i=1}^{I} \frac{TI}{ar_{k-1}}$	$\frac{x_{i,k}.RA_i}{P_i}$	$\forall k;$	(13)
$ar_k = DAR$	$+r_k - rr_k$	$\forall k \leq 1;$	(14)
$ar_k = ar_{k-1}$		$\forall k \geq 2;$	(15)
	$(ff_k) \cdot (1 - fr_k)$	$\forall k \leq 1;$	(16)
$f_k = (f_{k-1} + f_k)$	$-ff_k$). $(1 - fr_k)$	$\forall k \geq 2;$	(17)
$rr_k = TI.\mu.n$	re _k	$\forall k;$	(18)
$\sum_{K=k} \sum_{i=1}^{k} (1 - $	$(x_{i,K}) \leq B$	$K=1,2,\ldots,K-B;$	(19)
$m_k \ge R_{min}$	$-rel_k$	$\forall k;$	(20)
$re_k \ge f_k - l$		$\forall k;$	(21)
$rr_k \leq ar_{k-1}$		$\forall k \geq 2;$	(22)
$R_{min} \leq rel_k$	≤ 1	$\forall k;$	(23)
As we men	tioned in section 3.1 Relation (1)	processing time. Relations (3) shows	that tasks

As we mentioned in section 3.1 Relation (1) shows the objective function with three cost components. The first component provides the corrective maintenance cost. The second component calculates the machine idleness cost. If a machine does not work on any task and it is not under maintenance in each time position, the cost of idleness is imposed on manufacturing system. Similar to the second component, the third component provides the idleness cost for worker.

Relation (2) assures that the time spent by a machine to perform a task is equal to the task

processing time. Relations (3) shows that tasks cannot be performed when machine is under maintenance or when the worker rests. Relation (4) indicates that only one task can be performed by the machine in each time position. Relations (5-6) calculate the start and finish times for each task. Relation (7) assures that machine works on each task without interruption. Relation (8) shows that the reliability of machine in first time position is equal to a predetermined reliability value. Relation (9) calculates the machine reliability in each time position based on its status in prior time position. If machine works in prior time position, its reliability decreases; if machine goes under maintenance, its reliability increases. If machine is idle in prior time position, its reliability does not change. Relation (10) provides the fatigue fraction of the worker caused by task implementation. Relations (11-12) calculate the recovery fraction received by the worker in each time position based on the amount of rest and accumulated needed rest. Relation (13) calculates the needed rest time caused by implementation on a task in each time position. The needed rest time should be considered if the worker performs one task. Needed rest is calculated based on rest allowance of implemented task. Relations (14-15) provide the accumulated needed rest in each time position. Relations (16-17) obtain the fatigue of the worker in each time position. If the worker can rest as much as accumulated needed rest time, fr will be equal to 1 and worker can recover himself totally. Relation (18) shows that if the worker rests in a position time, he receives a rest that is equal to time amount of the position. Relation (19)

prevents worker from excessive idleness or rest time in order to restrict the forgetting effect. Relation (20) assures that if machine reliability is lower than minimum required reliability, maintenance should be done. Similarly, Relation (21) assures that human should rest if his fatigue is greater than maximum allowed fatigue. Relation (22) shows that the worker cannot rest if his accumulated needed rest is lower than the amount of rest he receives in the current time position. Relation (23) shows the desirable interval for machine reliability.

5. Numerical Illustration

In this section, we use the proposed mathematical model to determine the optimal schedule for human resources and machines. We propose three instances with different task numbers, processing time, machine failure rate, forgetting ratio, and MET. The main parameters of each instance are shown in Table 2.

	1 ab. 2. 1 no	e parame	eters of h	istances		
		Task1	Task2	Task3	Task4	Task5
instance 1	processing time	3	4	6		* Task5 8 2
instance I	FMVC(percent)	3	11	5		
instance2	processing time	8	7	14	12	
	FMVC(percent)	5	11	15	9	
instance3	processing time	6	10	11	15	8
	FMVC(percent)	3	14	8	5	2

Tab. 2. The parameters of instances

Other required parameters, such as failure rate, maintenance cost, machine idleness cost, human

idleness cost, are selected from the proper distribution function as shown in Table 3.

Input variables	Distribution
Cost of worker idleness (WID)	U(51,60)
Cost of machine idleness(MID)	U(25,40)
Primary fatigue of worker(DF)	U(0.3,.45)
Primary reliability of machine(DR)	U(0.6,.85)
Primary accumulation of fatigue recovery need (DAR)	U(1,4)
The time amount of each position(<i>TI</i>)	{1,2,3}
Failure rate of machine(λ)	U(0.02,0.05)
The recovery rate caused by rest in each time $position(\mu)$	U(0.3,0.6)
Unitary cost repair for machine(<i>CR</i>)	U(40,60)
Minimum required reliability for machine(R_{min})	U(0.4,0.6)
Forgetting coefficient (f)	0.05
Maximum allowed fatigue of worker (F_{max})	U(1)
	. •

Tab. 3.Cost, fatigue, and reliability parameters for the proposed instances

Using the proposed model to solve these instances, we can obtain the optimal schedule for

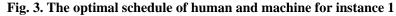
machines and humans, respectively. Table 4 shows the objective function value for each instance.

Tab. 4. The result of proposed model					
	Objective function value	Machine maintenance cost	Machine idleness cost	Worker idleness cost	
Instance 1	271.66	128.71	32.31	110.64	
Instance 2	290.32	142.05	30.97	117.30	
Instance 3	352.36	187.40	40.40	124.56	
.1 1.	6.4 1 11.4	positions, a	and the value	of variables M and	1 re

proposed.

To illustrate the result of the proposed model, the optimal policy of instance 1 is shown in Figure 3. In this scheduling policy, we have 24 time

Time 19 1 2 3 4 5 6 7 8 9 10 11 12 13 14 15 16 17 18 20 21 22 23 24 position 0 Μ 0 0 0 0 0 0 1 0 0 0 0 0 0 0 0 0 0 0 0 1 1 0 0 0 0 0 0 0 0 0 1 1 0 0 0 0 1 1 0 0 0 0 0 0 re 1 0 1 2 2 3 3 3 3 3 3 Task 2 2 1 1 1



As could be seen in Figure 3, Task 2 is done in time positions 1-4; moreover, human and machine are idle in time position 5, since they are available, but do not work on a task. Human-machine system begins to work on Task 3 in position 9 and keeps at it until time position 14; the human rests in positions 15-16. Since Task2 has a greater FMVC than Task3, the human resource rests more time after doing Task2. Finally, Task1 implementation is started in position 17 and continued to position 19. During this period, the reliability of machine and the fatigue and the forgetting effect of worker are maintained in a predetermined value.

6- Conclusions

This paper presents a novel mathematical model to optimize the scheduling policy for machines and human resources, respectively. The main factor for machines maintenance is reliability, while fatigue-recovery and learning-forgetting processes are important factors in human resource scheduling. We combined the concept of reliability, fatigue-recovery, and learningforgetting for a comprehensive study of humanmachine systems, since a separate investigation of human resources scheduling and machines scheduling is not consistent with the actual situation of human-machine systems. The performance of the proposed model was examined by 3 instances as shown in Table 2. The provided results indicate that the model can obtain efficient and effective work- rest schedule and maintenance schedule.

Reference

- [1] Horberry TJ, Burgess-Limerick R, Steiner L. Human factors for the design, operation, and maintenance of mining equipment, 1st ed. Taylor and Francis Group, (2010).
- [2] Khalili A, Chua D.K. Integrated prefabrication configuration and component grouping for resource optimization of precast production, Journal of Construction Engineering and Management, Vol. 140, Issue 2, (2013).
- [3] Ko CH, Wang SF. GA-based decision support systems for precast production planning, Automation in Construction, Vol. 19, Issue 7, (2010), pp. 907–916.
- [4] Ko CH, Wang SF. Precast production scheduling using multi-objective genetic algorithms, Expert System with Application, Vol. 38, Issue 7, (2011), pp. 8293–8302.
- [5] Larranaga P, Kuijpers CM, Murga RH, Yurramendi Y. Learning Bayesian network structures by searching for the best ordering with genetic algorithms, IEEE Transactions on Systems Man and Cybernetics. Part A Systems and Humans, Vol. 26, Issue 4, (1996), pp. 487–493.
- [6] Dawson D, Noy YI, Härmä M, Åkerstedt T, Belenky G. Modeling fatigue and the use of fatigue models in work settings, Accident Analysis & Prevention, Vol. 43, Issue 2, (2011), pp. 549-564.

- [7] Baines TS, Asch R, Hadfield L, Mason JP, Fletcher S, Kay J.M. Towards a theoretical framework for human performance modeling within manufacturing systems design, Simulation Modeling Practice and Theory, Vol.13, Issue 6, (2005), pp. 486-504.
- [8] Godwin GU, Aniekan A.E. Human factors affecting the success of advanced manufacturing systems, Computers & Industrial Engineering, Vol. 37, Issues 1-2, (1999), pp. 297-300.
- [9] Azizi N, Liang M, Zolfaghari S. Modeling Human Boredom at Work: Mathematical Formulations and a Probabilistic Framework, Journal of Manufacturing Technology Management, Vol. 24, Issue 5, (2013), pp.711-746.
- [10] MacCarthy BL, Wilson JR. Human performance in planning and scheduling. London, Taylor and Francis. (2001).
- [11] Carlson JG, Row RJ. How much does forgetting cost?, Industrial Engineering, Vol. 8, Issue 9, (1976), pp.40–47.
- [12] Globerson S, Levin N. Incorporating forgetting into learning curves, International Journal of Operations & Production Management, Vol. 7, Issue 4, (1987), pp. 80–93.
- [13] Elmaghraby SE. Economic manufacturing quantities under conditions of learning and forgetting (EMQ/LaF), Production Planning and Control, Vol. 1, Issue 4, (1990), pp. 196–208.
- [14] Sikström S, Jaber MY. The power integration diffusion model for production breaks, Journal of Experimental Psychology Applied, Vol. 8, Issue 2, (2002), pp. 118–126.
- [15] Inman RR, Jordan WC, Blumenfeld DE. Chained cross-training of assembly line workers, International Journal of Production Research, Vol. 42, Issue 10, (2004), pp. 1899–1910.
- [16] Jaber MY, Kher HV. The dual-phase learning-forgetting model, International

Journal of Production Economics. Vol.76, Issue 3, (2002), pp. 229–242.

[17] Rohmert W. Physiological and psychological workload measurement and analysis, in: Handbook of Human Factors, John Wiley & Sons Inc., (1987).

R. Jamshidi

- [18] Åhsberg E. Perceived fatigue related to work. Ph.D. diss, University of Stockholm, Sweden, (1998).
- [19] Chaffin DB, Andersson GBI, Martin BJ. Occupational Biomechanics, New York, John Wiley & Sons, (2006).
- [20] ElMaraghy WH, Nada ON, ElMaraghy HA. Quality prediction for reconfigurable manufacturing systems via human error modelling, International Journal of Computer Integrated Manufacturing, Vol. 21, Issue 5, (2008), pp. 584–598.
- [21] Frank AL. Injuries related to shiftwork, American Journal of Preventive. Medicine, Vol. 18, issue 4, Supplement 1, (2000), pp. 33–36.
- [22] Asfaw A, Pana-Cryan R, Rosa R. The business cycle and the incidence of workplace injuries: evidence from the USA, Journal of Safety Research, Vol. 42, Issue 1, (2011), pp. 1–8.
- [23] Bevilacqua M, Ciarapica FE, Mazzuto G. Analysis of injury events with fuzzy cognitive maps, Journal of Loss Prevention in the Process Industries. Vol. 25, Issue 4, (2012), pp. 677–685.
- [24] Jamshidi R, Seyyed Esfahani MM. Human resources scheduling to improve the product quality according to exhaustion limit, TOP, Vol. 22, Issue 3, (2014), pp. 1028-1041.
- [25] Ma L, Chablat D, Bennis F, Zhang W. A new simple dynamic muscle fatigue model and its validation, International Journal of Industrial Ergonomics. Vol.39, Issue 1, (2009) pp.211–220.
- [26] Jaber MY, Givi ZS, Neumann WP. Incorporating human fatigue and recovery into the learning–forgetting process, Applied Mathematical Modelling, Vol. 37, (2013), pp. 7287–7299.

R. Jamshidi

- [27] Grandjean E. Fatigue in industry. British Journal of Industrial Medicine, Vol 36, (1979), pp. 175-186.
- [28] Ahsberg E. Perceived fatigue related to work. National Institute for Working Life, Stockholm, (1998).
- [29] El Ahrache K, Imbeau D, Farbos B. Percentile values for determining maximum endurance times for static muscular work. International Journal of Industrial Ergonomics, Vol. 36, Issue 2, (2006), pp. 99-108.
- [30] Swaen GMH, Van Amelsvoort LGPM, Bultmann U, Kant IJ. Fatigue as a risk factor for being injured in an occupational accident: results from the Maastricht Cohort Study. Occupational and Environmental Medicine, Vol.60, Issue 6, (2003), pp. 88-92.
- [31] El Ahrache K, Imbeau D. Comparison of rest allowance models for static muscular

Follow This Article at The Following Site

Jamshidi Rasol. Maintenance and work-rest scheduling in Human-machine system according to fatigue and reliability. IJIEPR. 2016; 27 (3) :265-274 URL: http://jiepr.iust.ac.ir/article-1-680-en.html



- work. International Journal of Industrial Ergonomics, Vol. 39, Issue 1, (2008), pp. 73-80.
- [32] Rose L, Ericson M, Glimskar B, Nordgren B, Ortengren R. Ergo-Index: development of a model to determine pause needs after fatigue and pain reaction during work. In M.Mattila & W. Karwowski (Eds.) Computer Applications in Ergonomics, Occupational Safety and Healthy, (1992), pp. 461-468.
- [33] Rohmert W. Problems in determining rest allowances. Part 1: use of modern methods to evaluate stress and strain in static muscular work. Applied Ergonomics, Vol. 4, (1973), pp. 91-95.
- [34] Wright TP. Factors affecting the cost of airplanes, Journal of the Aeronautical Sciences, Vol. 3, No. 4, (1936), pp. 122–

128.

274